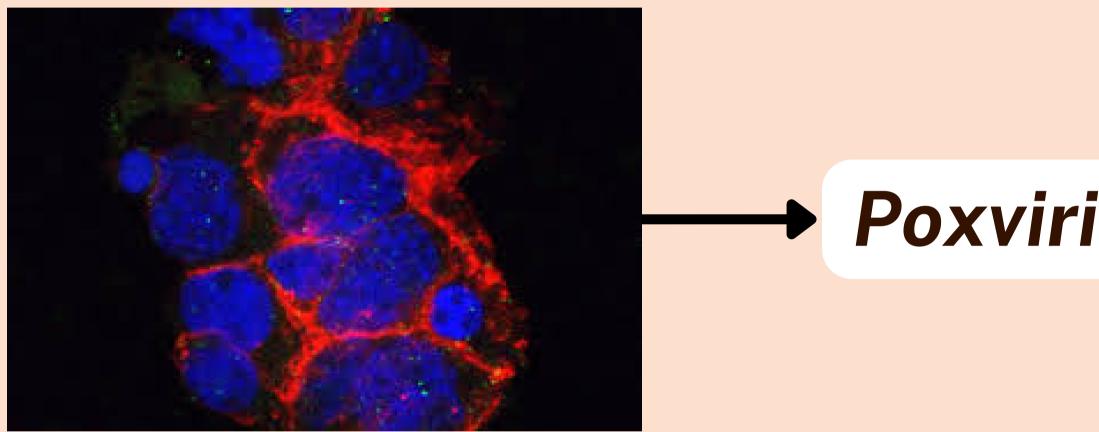




Structural and Functional Characterization of Hypothetical Proteins of Lumpy Skin Disease Virus Toward Identification of Vaccine Targets



Lumpy Skin Disease Overview



Encodes over 150 proteins, many classified as hypothetical with unknown functions





Poxviridae family

Methodology







Classification of protein families

VAST: Vector Alignment Search Tool





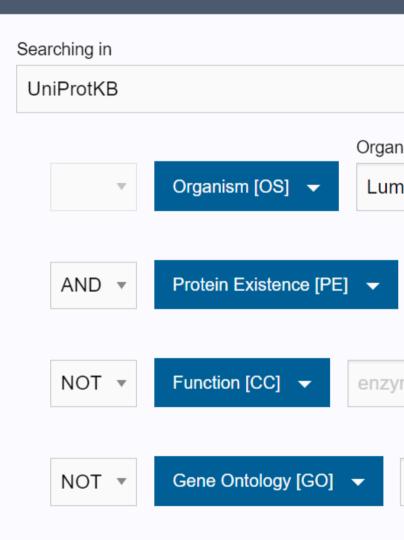




en v2.0 DEG BLAST

Methodology

Advanced Search



Add Field

(i) Type * in the search box to search for all values









×

nism [OS]							
npy skin disease virus (LSDV) [59509]							
	Protein Existence [PE]]					
	Predicted		•	Remove			
Evidence							
m	le	Any	•	Remove			
		Evidence					
	0009986 Q	Any assertion method	•	Remove			
			Cancel	Search			
es for the selected field.							

Methodology



Clustering of sequences

InterProScan

Functional Analysis of true hypothetical proteins

Alpha Fold

Structural **Prediction of true** hypothetical proteins



DeepFRI



Functional Prediction of true hypothetical proteins

VaxiJen

Antigenicity

DEG BLAST

Non-Homology Check of true hypothetical proteins

Vaccine Target Identification

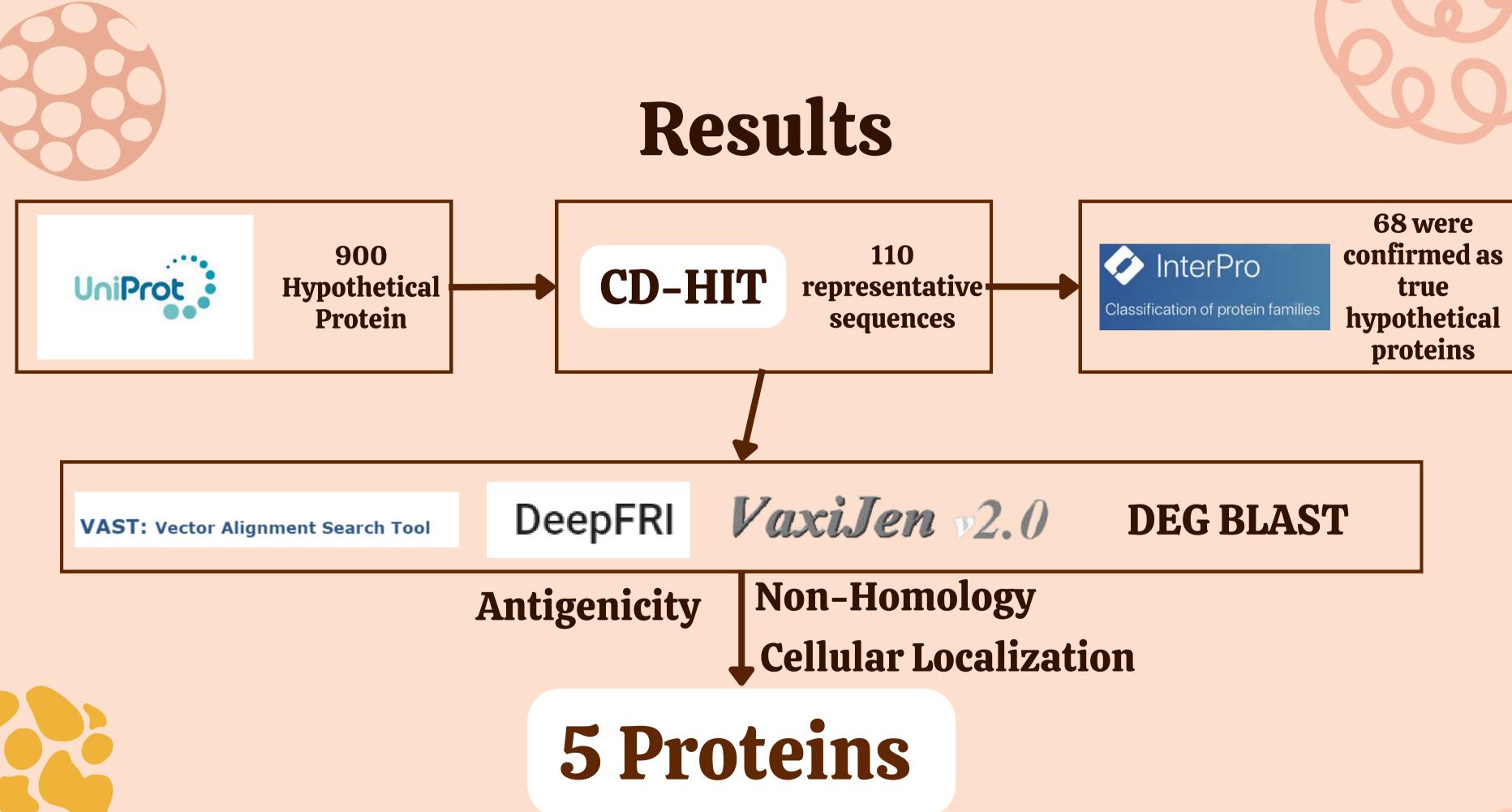
Cellular Localization

Non-Homology +


Antigenicity

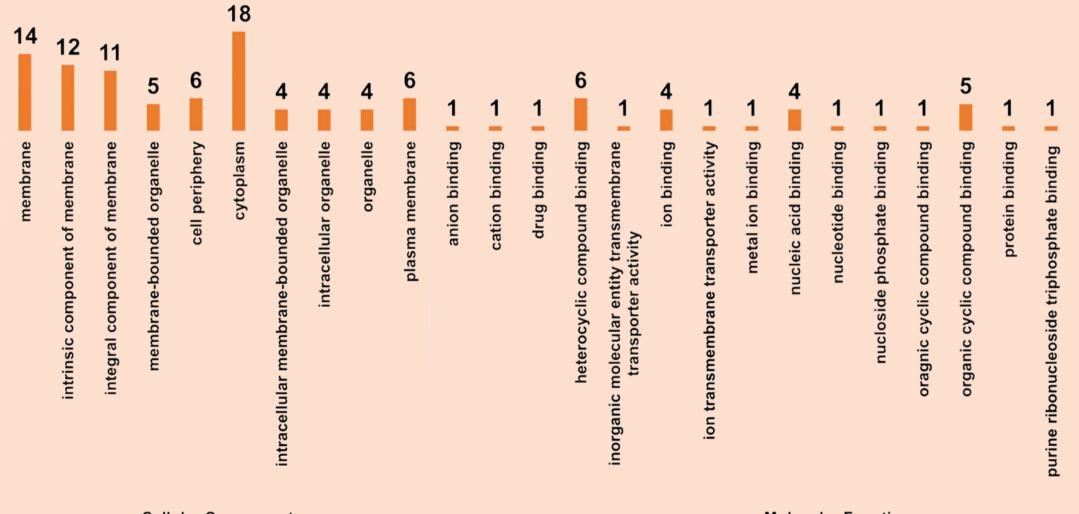










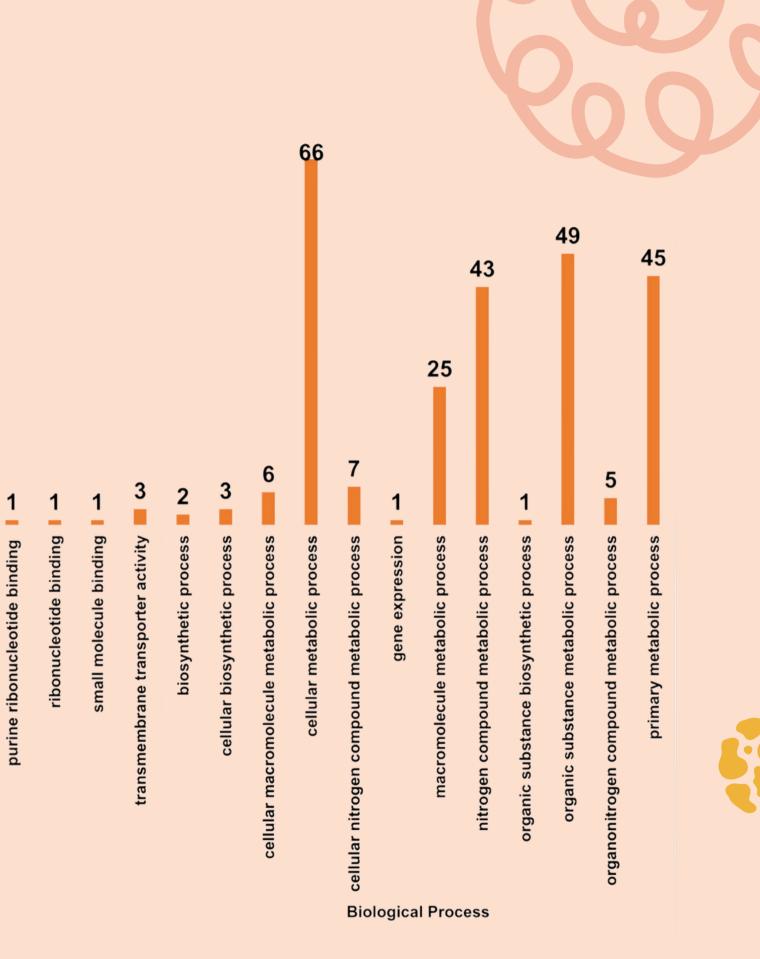



Molecular Function

1

-

Cellular Component





Structure	Uniprot ID	Length	
000000000000000000000000000000000000000	A0A1B3B604	86	Stathm
	A0A1B3B618	684	Lysine
	A0A1B3B6C9	91	Mediat
mm	A0A1C9HHG4	67	Signalir the bet guanyly
	A0A1C9HHX0	53	Human A2 pho



Putative function

nin-like protein

e-specific histone demethylase

tor complex subunit-4

ing helix coiled-coil domain of eta-1 subunit of the soluble lyl cyclase

n respiratory syncytial virus osphoprotein-like

